

a Knowles Precision Devices brand

20.4GHz Surface Mount Lowpass Filter L204XF4S

www.knowlescapacitors.com

DESCRIPTION

DLI's surface mount catalog low pass filters utilize DLI's high dielectric ceramic materials to provide small size and minimal performance variation over temperature. The catalog LPF's are offered with the same footprint in a variety of frequency bands to provide a drop in solution with highly repeatable performance.

FEATURES

- Small Size
- Fully Shielded Component
- Solder Surface Mountable
- Moisture Sensitivity Level: MSL1
- Frequency Stable over Temperature
- Operating & Storage Temp: -55°C to +125°C
- Characteristic Impedance: 50Ω

Packaging and Ordering Information:

To request tape and reel packaging, please order part number L204XF4S-T, see additional data on page 5.



SPECIFICATIONS*

| Parameter | Frequency Range (GHz) | Min | Тур. | Мах | | |
|--|---|------|------|-----|--|--|
| Insertion Loss (dB) | DC - 20.0 | | 1.3 | 2.2 | | |
| Return Loss (dB) | 00 20.0 | 15.0 | 17.0 | | | |
| High Side Rejection (dB) | 23.0 - 42.0 | 30.0 | 35.0 | | | |
| CW Input Power** (W) | | | | 8.8 | | |
| $\theta_{JC} \left(\frac{^{\circ}C}{W} \right)$ | | 8.5 | | | | |
| Size (L x W x H) | 0.220 x 0.140 x 0.093 in 5.59 x 3.56 x 2.36 mm | | | | | |

*Electrical specifications based on typical probed performance at room temperature. Insertion loss shall vary ± 0.5 dB over temperature.

**Power rating assumes the component will be mounted to a PCB with good thermally conducting ground vias as outlined in the recommended PCB layout that are connected to an adequate heat sink. Max power is based on 125°C base temperature.

Information in this document is for informational and guideline purposes only. All information regarding the Product described in this datasheet is subject to change from time to time at Knowles Precision Devices' sole discretion. It is the customer's sole responsibility to evaluate the suitability of the Product in the customer's particular application. Knowles Precision Devices assumes no responsibility or liability for the use of the information contained within.

2777 Route 20 East, Cazenovia, NY 13035| Ph.: (315)655-8710

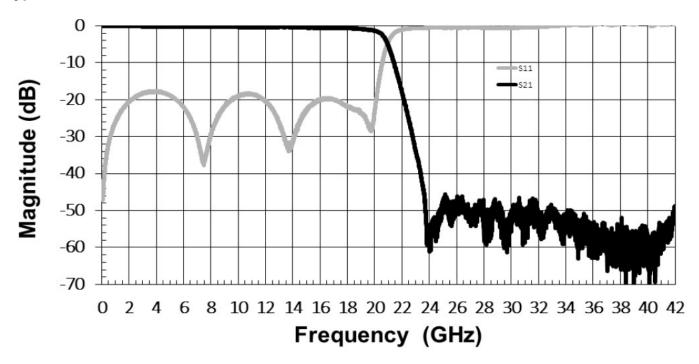
To Order Contact KCCSales@knowles.com | For Technical Inquiries Contact DLIengineering@knowles.com





20.4GHz Surface Mount Lowpass Filter L204XF4S

Typical Measured Performance



*Typical de-embedded measured performance mounted on a connectorized test fixture. DEB is 0.010in RO4350B with 50.00hm CPW ground traces going into the ports at room temperature.

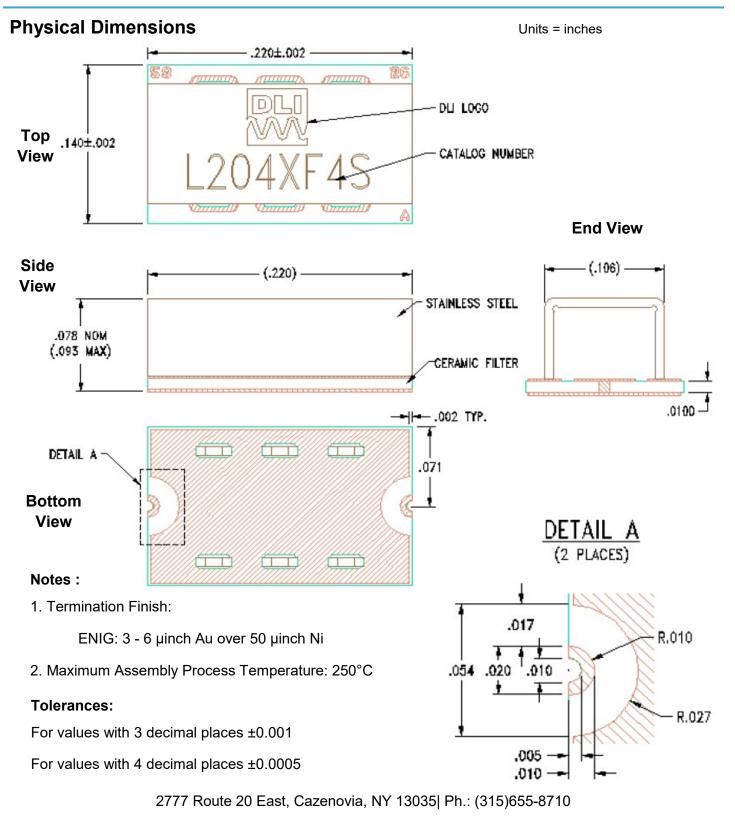


a Knowles Precision Devices brand

20.4GHz Surface Mount Lowpass Filter L204XF4S



www.knowlescapacitors.com



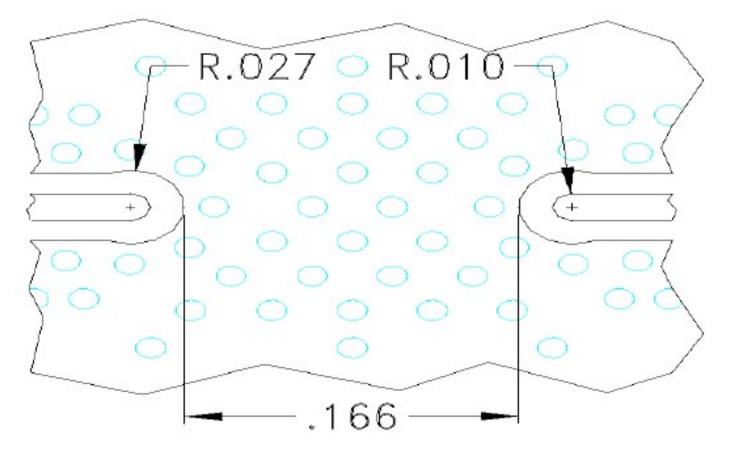
To Order Contact KCCSales@knowles.com | For Technical Inquiries Contact DLlengineering@knowles.com





20.4GHz Surface Mount Lowpass Filter L204XF4S

Recommended PCB Layout



Note:

Unit = inches

- 50Ω trace dimensions are application specific.
- Ensure adequate grounding beneath the filter.

For further details and best practices, reference the **Microwave Products Guide**, available at: https://www.knowlescapacitors.com/Support/Catalogs

2777 Route 20 East, Cazenovia, NY 13035| Ph.: (315)655-8710

To Order Contact KCCSales@knowles.com | For Technical Inquiries Contact DLIengineering@knowles.com

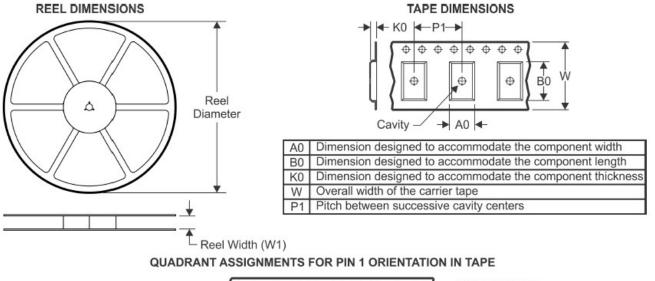


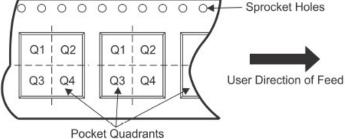
a Knowles Precision Devices brand

20.4GHz Surface Mount Lowpass Filter L204XF4S



TAPE AND REEL INFORMATION





*All dimensions are nominal

| Device | | Package Drawing | SPQ | Reel Diameter (mm) | Reel Width W1 (mm) | A0 (mm) | B0 (mm) | K0 (mm) | P1 (mm) | W (mm) | Pin1 Quadrant |
|------------|-----|--------------------|-----|--------------------------|--------------------------|------------|------------|------------|------------|-----------|------------------|
| L204XF4S-T | SMD | | 100 | 180.0 | 12.7 | 4.2 | 5.8 | 2.7 | 8.0 | 12.0 | Q1/2 |

2777 Route 20 East, Cazenovia, NY 13035| Ph.: (315)655-8710

To Order Contact KCCSales@knowles.com | For Technical Inquiries Contact DLIengineering@knowles.com