



28GHz and 40GHz Surface Mount Diplexer

ADP09388

www.knowlescapacitors.com

DESCRIPTION

This is DLI's surface mountable catalog diplexer designed for the 5G FR2 bands. The two filters are centered at 28GHz and 39GHz. This diplexer utilizes DLI's low loss temperature stable materials which offer small size and minimal performance variation over temperature. This diplexer is built using thin film technology which offers a drop in solution with highly repeatable performance.

FEATURES

- Small Size
- Integrated 3-Sided Stainless Steel Cover
- Solder Surface Mount Package
- Moisture Sensitivity Level: MSL1
- Frequency Stable over Temperature
- Operating & Storage Temp: -55°C to +125°C
- Characteristic Impedance: 50Ω

SPECIFICATIONS*

	Parameter	Frequency Range (GHz)	Min	Тур.	Max
	Insertion Loss (dB)	26.5 - 29.5			4.5
Filter 1	Return Loss (dB)	26.5 - 29.5	10		
LOW BAND	Low Side Rejection (dB)	DC - 23.5	35		
	High Side Rejection (dB)	32. 0 - 43.0	35		
	Insertion Loss (dB)	37.0 - 40.0			4.5
Filter 2	Return Loss (dB)	37.0 - 40.0	10		
HIGH BAND	Low Side Rejection (dB)	DC - 33.0	40		
	High Side Rejection (dB)	44.0 - 55.0	25		
Isolation (dB)		26.5 - 29.5	30		
		37.0 - 40.0			
Input Power (W)		TBD			
Size (L x W x H)		0.335.x 0.180 x 0.070 in			
		8.51x 4.58 x 1.78 mm			

^{*}Electrical specifications based on typical probed performance at room temperature. Insertion loss shall vary ±0.5dB over temperature.

Information in this document is for informational and guideline purposes only. All information regarding the Product described in this datasheet is subject to change from time to time at Knowles Precision Devices' sole discretion. It is the customer's sole responsibility to evaluate the suitability of the Product in the customer's particular application. Knowles Precision Devices assumes no responsibility or liability for the use of the information contained within.

2777 Route 20 East, Cazenovia, NY 13035| Ph.: (315)655-8710

To Order Contact KCCSales@knowles.com | For Technical Inquiries Contact DLlengineering@knowles.com





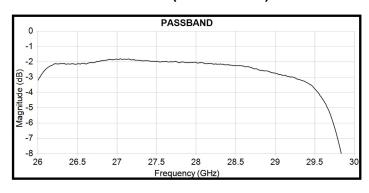
28GHz and 40GHz Surface Mount Diplexer

ADP09388

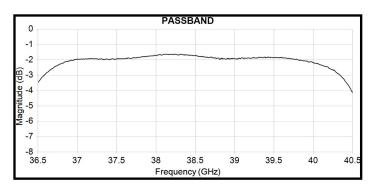
www.knowlescapacitors.com

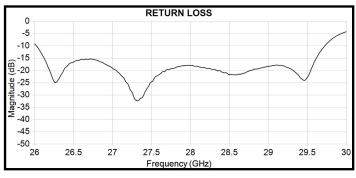
Typical Measured Performance

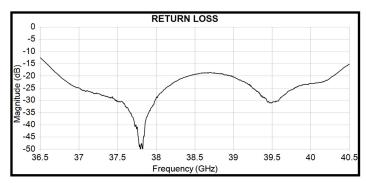
FILTER 1 (LOW BAND)

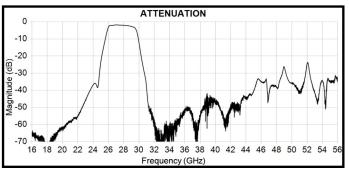


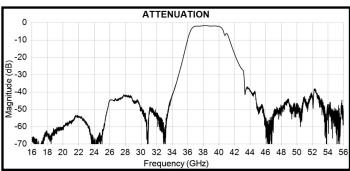
FILTER 2 (HIGH BAND)

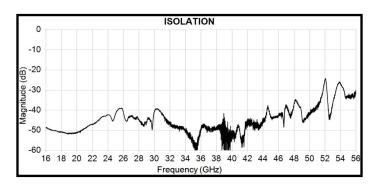












2777 Route 20 East, Cazenovia, NY 13035| Ph.: (315)655-8710

To Order Contact KCCSales@knowles.com | For Technical Inquiries Contact DLlengineering@knowles.com





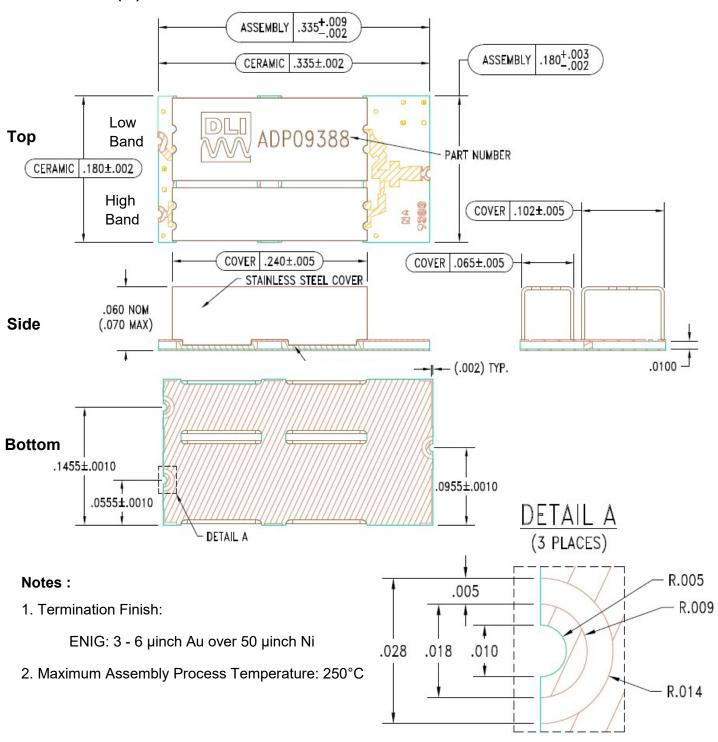
28GHz and 40GHz Surface Mount Diplexer

ADP09388

www.knowlescapacitors.com

Physical Dimensions

Units = inches (in)



2777 Route 20 East, Cazenovia, NY 13035| Ph.: (315)655-8710

To Order Contact KCCSales@knowles.com | For Technical Inquiries Contact DLlengineering@knowles.com



28GHz and 40GHz Surface Mount Diplexer ADP09388



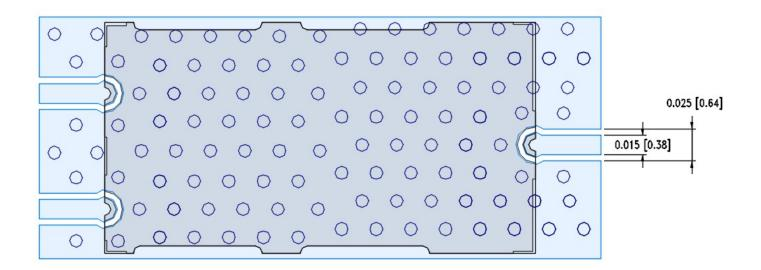
www.knowlescapacitors.com

Recommended PCB Layout

unit = in [mm]

- -50Ω trace dimensions are application specific
- -Ensure adequate grounding beneath the part





Note:

- 50Ω trace dimensions are application specific.
- 50Ω trace dimensions are designed for 10mil thick R04350B Rogers Board.
 - 15 mils (0.38mm) trace width
 - 5 mils (0.127mm) spacing between the trace and ground

For further details and best practices, reference the **Microwave Products Guide**, available at: https://www.knowlescapacitors.com/Support/Catalogs

2777 Route 20 East, Cazenovia, NY 13035| Ph.: (315)655-8710

To Order Contact KCCSales@knowles.com | For Technical Inquiries Contact DLIengineering@knowles.com