



www.knowlescapacitors.com

5.80GHz Surface Mount Bandpass Filter B058MD7S

DESCRIPTION

DLI's surface mount catalog bandpass filters utilize DLI's low loss temperature stable materials which offer small size and minimal performance variation over temperature. The catalog BPF's are offered in a variety of frequency bands, which offers a drop in solution with highly repeatable performance.

FEATURES

- Small Size
- Fully Shielded Component
- Solder Surface Mount Package
- Moisture Sensitivity Level: MSL1
- Frequency Stable over Temperature
- Operating & Storage Temp: -55°C to +125°C
- Characteristic Impedance: 50Ω

Packaging and Ordering Information:

To request tape and reel packaging, please order part number B058MD7S-T, see additional data on page 5.



SPECIFICATIONS*

Parameter	Frequency Range (GHz)	Min	Тур.	Max				
Insertion Loss (dB)	5.5 - 6.2		1.5	2.5				
Return Loss (dB)	0.0 - 0.2	10.0	18.0					
Low Side Rejection (dB)	DC - 2.25	60.0	65.0					
High Side Rejection (dB)	8.0 - 13.0	50.0	60.0					
CW Input Power** (W)				10				
$\theta_{JC} \left(\frac{^{\circ}C}{W} \right)$	7.5							
Size (L x W x H)	0.475 x 0.275 x 0.103 in 12.07 x 6.99 x 2.62 mm							

*Electrical specifications based on typical probed performance at room temperature. Insertion loss shall vary ±0.5dB over temperature.

**Power rating assumes the component will be mounted to a PCB with good thermally conducting ground vias as outlined in the recommended PCB layout that are connected to an adequate heat sink. Max power is based on 125°C base temperature.

Information in this document is for informational and guideline purposes only. All information regarding the Product described in this datasheet is subject to change from time to time at Knowles Precision Devices' sole discretion. It is the customer's sole responsibility to evaluate the suitability of the Product in the customer's particular application. Knowles Precision Devices assumes no responsibility or liability for the use of the information contained within.

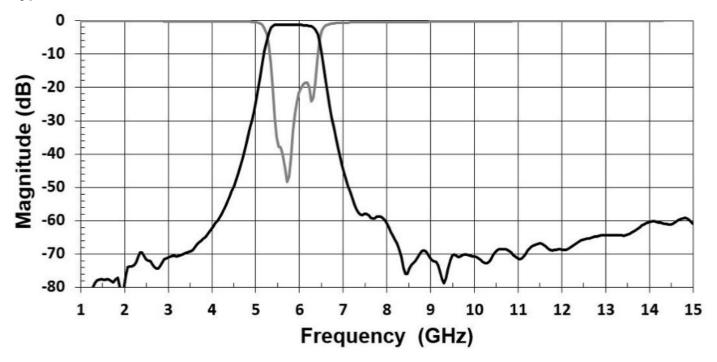
2777 Route 20 East, Cazenovia, NY 13035| Ph.: (315)655-8710

To Order Contact KCCSales@knowles.com | For Technical Inquiries Contact DLIengineering@knowles.com





Typical Measured Performance



*Typical de-embedded measured performance mounted on a connectorized test fixture. DEB is 0.010in RO4350B with 50.00hm CPW ground traces going into the ports at room temperature.

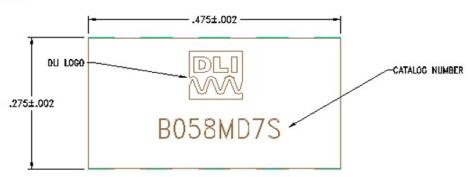




Physical Dimensions

Units = inches

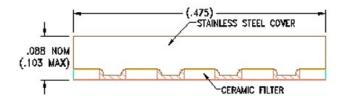
Top View



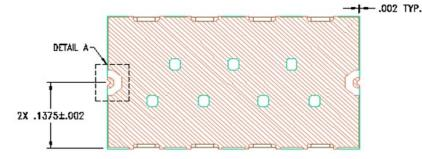
Side View

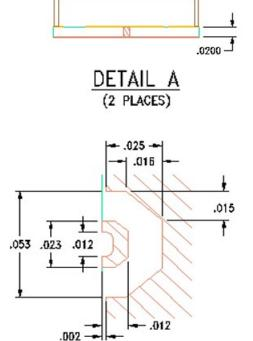
End View

(.271)



Bottom View





Notes :

1. Termination Finish:

ENIG: 3 - 6 µinch Au over 50 µinch Ni

Tolerances:

For values with 3 decimal places ±0.001

For values with 4 decimal places ±0.0005

2. Maximum Assembly Process Temperature: 250°C

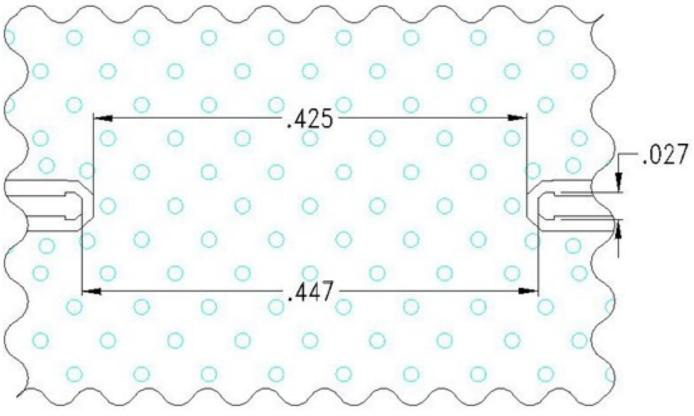
2777 Route 20 East, Cazenovia, NY 13035| Ph.: (315)655-8710

To Order Contact KCCSales@knowles.com | For Technical Inquiries Contact DLlengineering@knowles.com





Recommended PCB Layout



Note:

Unit = inches

- 50Ω trace dimensions are application specific.
- Ensure adequate grounding beneath the part.

For further details and best practices, reference the **Microwave Products Guide**, available at: https://www.knowlescapacitors.com/Support/Catalogs

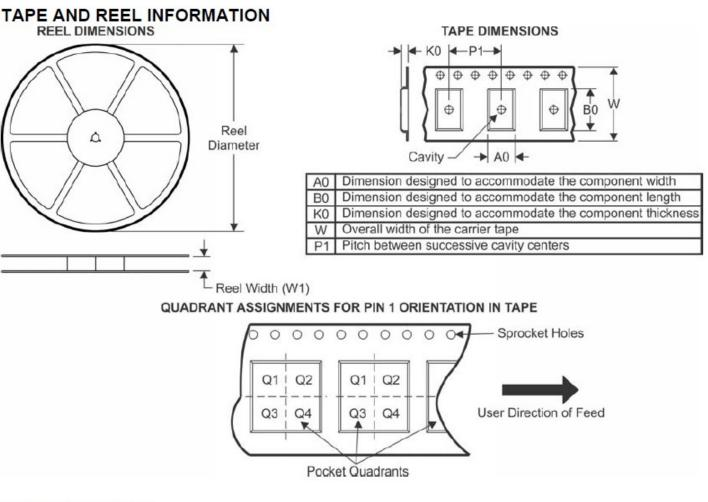
2777 Route 20 East, Cazenovia, NY 13035| Ph.: (315)655-8710

To Order Contact KCCSales@knowles.com | For Technical Inquiries Contact DLIengineering@knowles.com





www.knowlescapacitors.com



*All dimensions are nominal

Device	Package Type	Diameter	Reel Width W1 (mm)	A0 (mm)	B0 (mm)	K0 (mm)	P1 (mm)	W (mm)	Pin1 Quadrant
B058MD7S-T	SMD	180	24.4	7.3	12.4	2.9	12	24	Q1&2

2777 Route 20 East, Cazenovia, NY 13035| Ph.: (315)655-8710

To Order Contact KCCSales@knowles.com | For Technical Inquiries Contact DLlengineering@knowles.com