

Recision Devices Knowles

16.0GHz Surface Mount Bandpass Filter B161LA0S

www.knowlescapacitors.com

DESCRIPTION

DLI's surface mount catalog bandpass filters utilize DLI's low loss temperature stable materials which offer small size and minimal performance variation over temperature. The catalog BPF's are offered in a variety of frequency bands, which offers a drop in solution with highly repeatable performance.

FEATURES

- Small Size
- Fully Shielded Component
- Solder Surface Mount Package
- Moisture Sensitivity Level: MSL1
- Frequency Stable over Temperature
- Operating & Storage Temp: -55°C to +125°C
- Characteristic Impedance: 50Ω

Packaging and Ordering Information:

To request tape and reel packaging, please order part number B161LA0S-T, see additional data on page 5.







SPECIFICATIONS*

| Parameter | Frequency Range (GHz) | Min | Тур. | Max | | | |
|--|-----------------------------|------|------|-----|--|--|--|
| Insertion Loss (dB) | 15.5 - 16.5 | | 4.0 | 6.0 | | | |
| Return Loss (dB) | 10.0 - 10.0 | 10.0 | 12.0 | | | | |
| Low Side Rejection (dB) | DC - 14.7 | 30.0 | 40.0 | | | | |
| High Side Rejection (dB) | 17.2 - 22.0 | 30.0 | 40.0 | | | | |
| CW Input Power** (W) | | | | 5 | | | |
| $\theta_{JC} \left(\frac{^{\circ}C}{W} \right)$ | 15 | | | | | | |
| Size (L x W x H) | 0.695 x 0.250 x 0.093 in | | | | | | |
| | 17.65 x 6.35 x 2.36 mm | | | | | | |

^{*}Electrical specifications based on typical probed performance at room temperature. Insertion loss shall vary ±0.5dB over temperature.

Information in this document is for informational and guideline purposes only. All information regarding the Product described in this datasheet is subject to change from time to time at Knowles Precision Devices' sole discretion. It is the customer's sole responsibility to evaluate the suitability of the Product in the customer's particular application. Knowles Precision Devices assumes no responsibility or liability for the use of the information contained within.

2777 Route 20 East, Cazenovia, NY 13035| Ph.: (315)655-8710

To Order Contact KCCSales@knowles.com | For Technical Inquiries Contact DLlengineering@knowles.com

^{**}Power rating assumes the component will be mounted to a PCB with good thermally conducting ground vias as outlined in the recommended PCB layout that are connected to an adequate heat sink. Max power is based on 125°C base temperature.



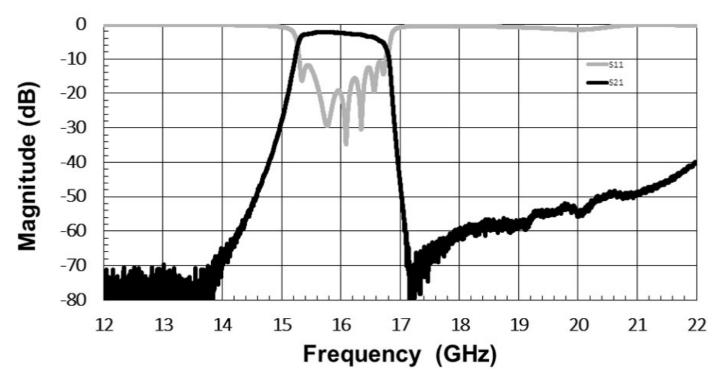


16.0GHz Surface Mount Bandpass Filter

B161LA0S

www.knowlescapacitors.com

Typical Measured Performance



^{*}Typical de-embedded measured performance mounted on a connectorized test fixture. DEB is 0.010in RO4350B with 50.00hm CPW ground traces going into the ports at room temperature.

2777 Route 20 East, Cazenovia, NY 13035| Ph.: (315)655-8710

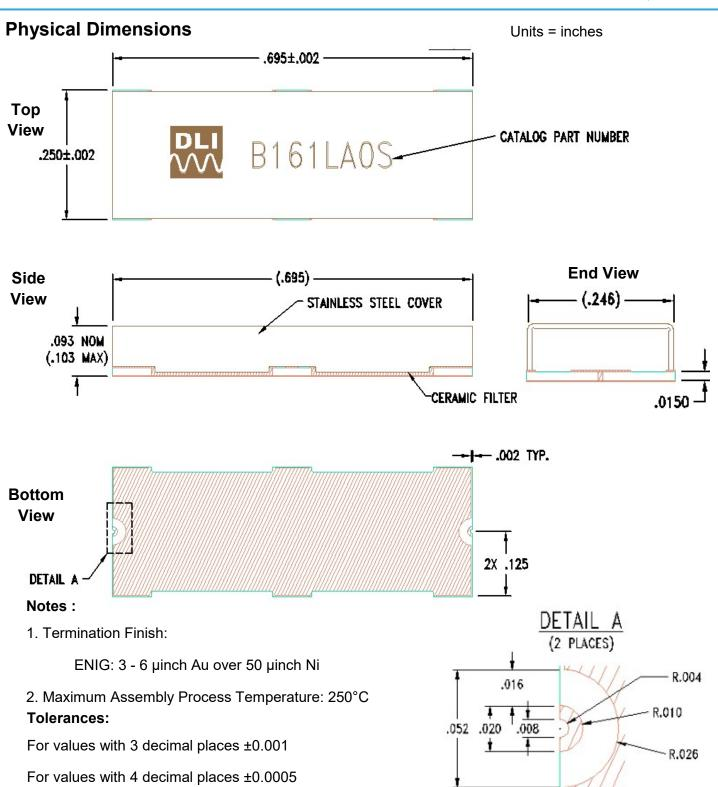




16.0GHz Surface Mount Bandpass Filter

B161LA0S

www.knowlescapacitors.com



To Order Contact KCCSales@knowles.com | For Technical Inquiries Contact DLlengineering@knowles.com

2777 Route 20 East, Cazenovia, NY 13035| Ph.: (315)655-8710

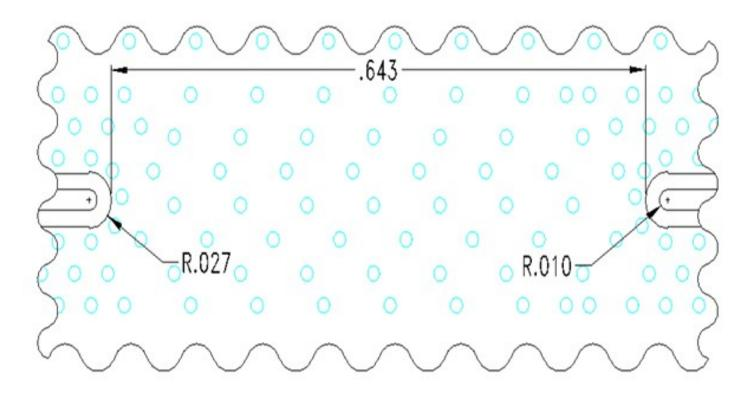


16.0GHz Surface Mount Bandpass Filter B161LA0S



www.knowlescapacitors.com

Recommended PCB Layout



Note: Unit = inches

- 50Ω trace dimensions are application specific.
- Ensure adequate grounding beneath the part.

For further details and best practices, reference the **Microwave Products Guide**, available at: https://www.knowlescapacitors.com/Support/Catalogs

2777 Route 20 East, Cazenovia, NY 13035| Ph.: (315)655-8710

To Order Contact KCCSales@knowles.com | For Technical Inquiries Contact DLlengineering@knowles.com



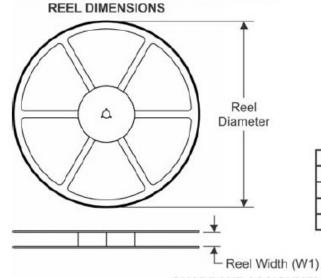


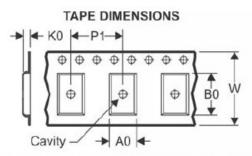
16.0GHz Surface Mount Bandpass Filter

B161LA0S

www.knowlescapacitors.com

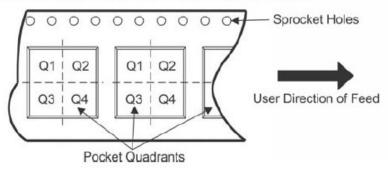
TAPE AND REEL INFORMATION





| A0 | Dimension designed to accommodate the component width |
|----|---|
| B0 | Dimension designed to accommodate the component length |
| K0 | Dimension designed to accommodate the component thickness |
| | Overall width of the carrier tape |
| P1 | Pitch between successive cavity centers |

QUADRANT ASSIGNMENTS FOR PIN 1 ORIENTATION IN TAPE



*All dimensions are nominal

| Device | Package Type | Diameter | Reel Width W1 (mm) | | B0 (mm) | K0 (mm) | P1 (mm) | W (mm) | Pin1 Quadrant |
|-------------|-----------------|----------|--------------------------|-----|------------|------------|------------|-----------|------------------|
| B161LA0S -T | SMD | 330 | 32.4 | 6.7 | 18.1 | 2.9 | 12 | 32 | Q1&2 |

2777 Route 20 East, Cazenovia, NY 13035| Ph.: (315)655-8710

To Order Contact KCCSales@knowles.com | For Technical Inquiries Contact DLlengineering@knowles.com