



B275MB2S

www.knowlescapacitors.com

DESCRIPTION

DLI brand surface mount catalog bandpass filters utilize DLI's low loss temperature stable materials which offer small size and minimal performance variation over temperature designed for the 5G band. The catalog BPF's are offered in a variety of frequency bands, which offers a drop-in solution with highly repeatable performance.

FEATURES

- Small Size
- Fully Shielded Component
- Solder Surface Mount Package
- Moisture Sensitivity Level: MSL1
- Frequency Stable over Temperature
- Operating & Storage Temp: -55°C to +125°C
- Characteristic Impedance: 50Ω

Packaging and Ordering Information:

To request tape and reel packaging, please order part number B275MB2S-T.







SPECIFICATIONS*

| Parameter | Frequency Range (GHz) | Min | Тур. | Max |
|--|-----------------------------|------|------|-----|
| Insertion Loss (dB) | 26.5 - 29.5 | | 2.5 | 3.5 |
| Return Loss (dB) | | 10.0 | 12.0 | |
| Low Side Rejection (dB) | DC - 24.0 | 40.0 | 50.0 | |
| High Side Rejection (dB) | 31.0 - 38.0 | 40.0 | 45.0 | |
| CW Input Power** (W) | | | | 5 |
| $\theta_{JC} \left(\frac{^{\circ}C}{W} \right)$ | 15 | | | |
| Size (L x W x H) | 0.450 x 0.110 x 0.084 in | | | |
| | 11.43 x 2.79 x 2.13 mm | | | |

*Electrical specifications based on typical probed performance at room temperature. Insertion loss shall vary ±0.5dB over temperature.

**Power rating assumes the component will be mounted to a PCB with good thermally conducting ground vias as outlined in the recommended PCB layout that are connected to an adequate heat sink. Max power is based on 125°C base temperature.

Information in this document is for informational and guideline purposes only. All information regarding the Product described in this datasheet is subject to change from time to time at Knowles Precision Devices' sole discretion. It is the customer's sole responsibility to evaluate the suitability of the Product in the customer's particular application. Knowles Precision Devices assumes no responsibility or liability for the use of the information contained within.

2777 Route 20 East, Cazenovia, NY 13035 Ph.: (315)655-8710

To Order Contact KCCSales@knowles.com | For Technical Inquiries Contact DLlengineering@knowles.com

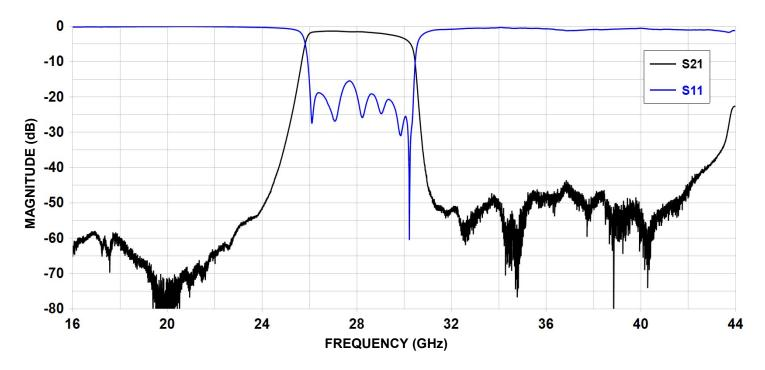




B275MB2S

www.knowlescapacitors.com

Typical Measured Performance



^{*}Typical de-embedded measured performance mounted on a connectorized test fixture. DEB is 0.010in RO4350B with 50.00hm CPW ground traces going into the ports at room temperature.

2777 Route 20 East, Cazenovia, NY 13035| Ph.: (315)655-8710

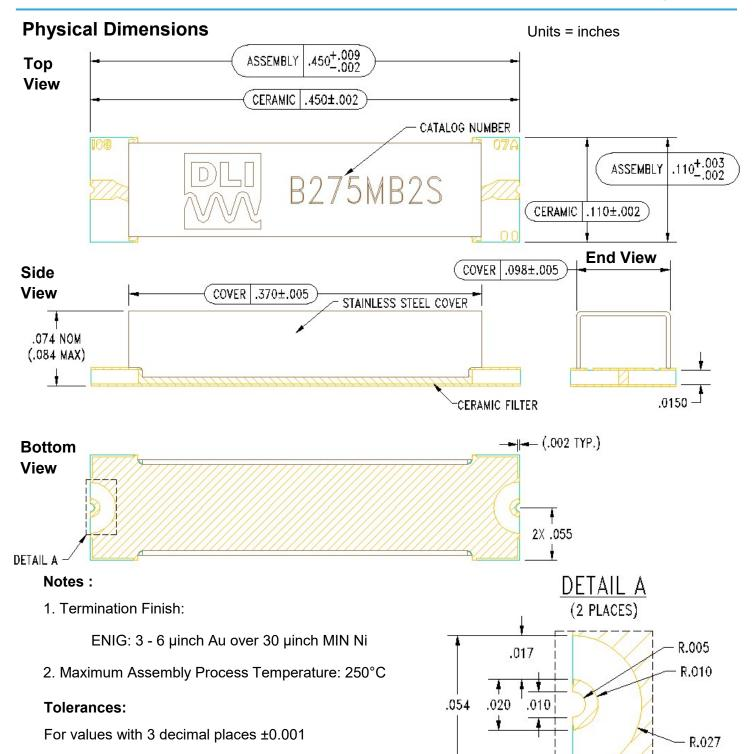




For values with 4 decimal places ±0.0005

B275MB2S

www.knowlescapacitors.com



2777 Route 20 East, Cazenovia, NY 13035| Ph.: (315)655-8710

To Order Contact KCCSales@knowles.com | For Technical Inquiries Contact DLlengineering@knowles.com



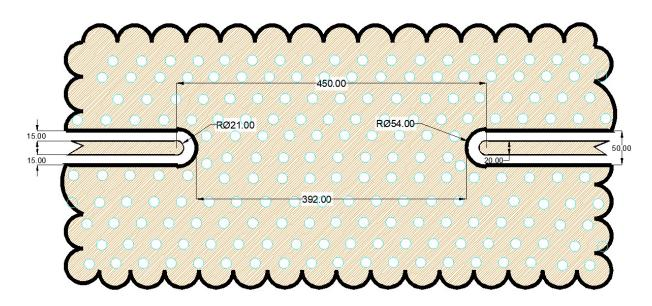


B275MB2S

www.knowlescapacitors.com

Recommended PCB Layout

Unit = mils





PWB TOP METAL



PWB DRILL

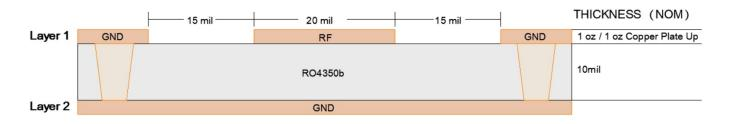
PCB RECOMMENDED STACKUP

Filter is matched to RF layer stackup seen below

Dimensions are specified below in inches (not to scale)

Board material : RO4350b Board material design dk : 3.66

CPWG : 20mil trace width, 15mil gaps



For further details and best practices, reference the **Microwave Products Guide**, available at: https://www.knowlescapacitors.com/Support/Catalogs

2777 Route 20 East, Cazenovia, NY 13035| Ph.: (315)655-8710

To Order Contact KCCSales@knowles.com | For Technical Inquiries Contact DLlengineering@knowles.com