





www.knowlescapacitors.com

DESCRIPTION

DLI brand surface mount branchline couplers utilize DLI's high dielectric ceramic materials to deliver small size and minimal performance variation over temperature. The components are well matched for signal dividing or combining.

FEATURES

- Small Size
- Solder Surface Mount Package
- Moisture Sensitivity Level: MSL1
- Frequency Stable over Temperature
- Operating & Storage Temp: -55°C to +125°C
- Characteristic Impedance: 50Ω

Packaging and Ordering Information: To request Tape and Reel packaging, please order part number FPC06630-T, see additional data on page 5.







SPECIFICATIONS*

Parameter	Frequency (GHz)	Min	Max		
Passband Insertion Loss* (dB)			0.5		
Passband Return Loss (dB)		15			
Coupling (dB)	9 - 11	3.3			
Directivity (dB)		15			
CW Input Power** (W)			15		
$\theta_{JC} \left(\frac{^{\circ}C}{W} \right)$	5				
Size (L x W x H)	0.286 x 0.180 x 0.015 in 7.264 x 4.572 x 0.381 mm				

^{*}Electrical specifications based on typical mounted performance at room temperature. Insertion loss shall vary ±0.5dB over temperature.

Information in this document is for informational and guideline purposes only. All information regarding the Product described in this datasheet is subject to change from time to time at Knowles Precision Devices' sole discretion. It is the customer's sole responsibility to evaluate the suitability of the Product in the customer's particular application. Knowles Precision Devices assumes no responsibility or liability for the use of the information contained within.

2777 Route 20 East, Cazenovia, NY 13035| Ph.: (315)655-8710

^{**} Power rating assumes the component will be mounted to a PCB with good thermally conducting ground vias as outlined in the recommended PCB layout that are connected to an adequate heat sink. Max power is based on 125°C base temperature.

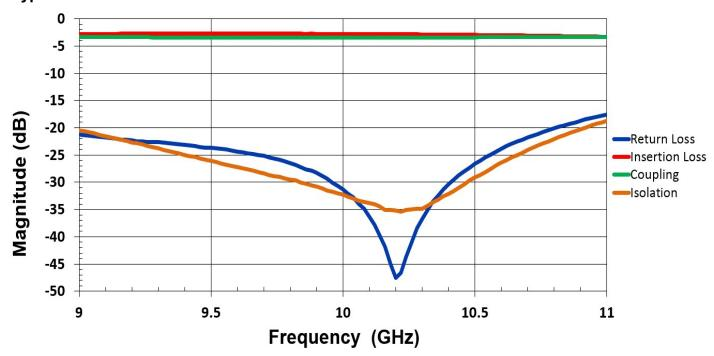




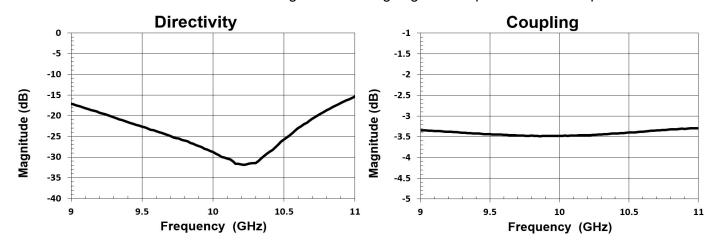
www.knowlescapacitors.com

FPC06630

Typical Measured Performance*



*Typical de-embedded measured performance mounted on a connectorized test fixture. DEB is 0.010in RO4350B with 50.00hm CPW ground traces going into the ports at room temperature.



2777 Route 20 East, Cazenovia, NY 13035| Ph.: (315)655-8710



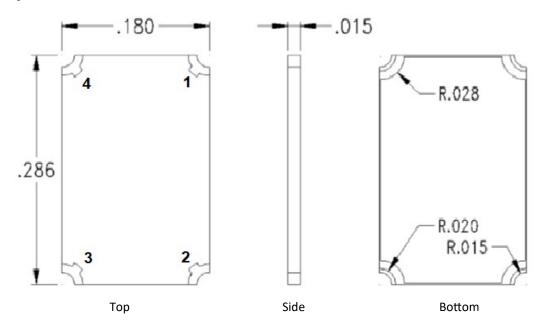




www.knowlescapacitors.com

Physical Dimensions

Units = Inches



Notes:

1. Termination Finish:

ENIG: 3 - 6 µinch Au over 50 µinch Ni

Tolerances:

For values with 3 decimal places ±0.001

For values with 4 decimal places ±0.0005

|--|

FPC06630 Coupler Port Configuration							
	Port 1	Port 2	Port 3	Port 4			
Configuration 1	Input	Output/Coupled	Output/Coupled	Isolated			
		(-90 degree phase)	(180 degree phase)				
Configuration 2	Output/Coupled	Input	Isolated	Output/Coupled			
	(-90 degree phase)			(180 degree phase)			
Configuration 3	Isolated	Output/Coupled	Output/Coupled	Input			
		(180 degree phase)	(-90 degree phase)				
Configuration 4	Output/Coupled	Isolated	Input	Output/Coupled			
	(180 degree phase)			(-90 degree phase)			

2777 Route 20 East, Cazenovia, NY 13035| Ph.: (315)655-8710

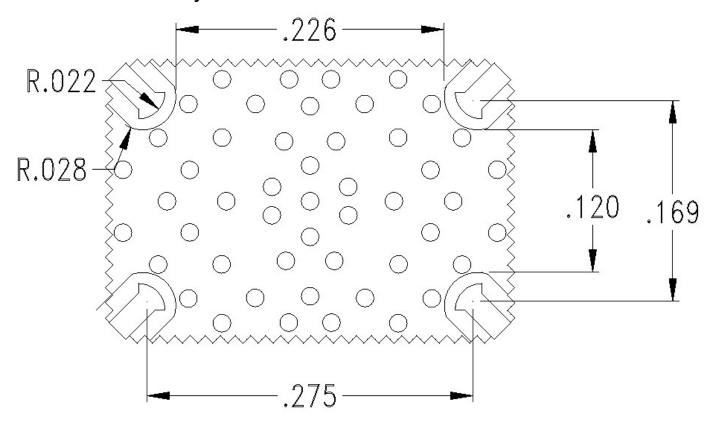






www.knowlescapacitors.com

Recommended PCB Layout



Note:

- 50Ω trace dimensions are application specific.
- Ensure adequate grounding beneath the part.
- Trace feed locations can be horizontal, vertical or angled.

For further details and best practices, reference the **Microwave Products Guide**, available at: https://www.knowlescapacitors.com/Support/Catalogs

2777 Route 20 East, Cazenovia, NY 13035| Ph.: (315)655-8710

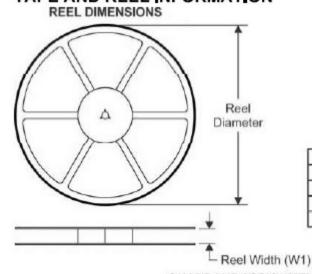


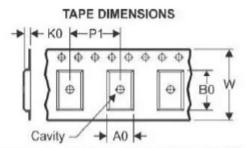




www.knowlescapacitors.com

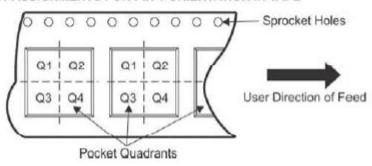
TAPE AND REEL INFORMATION





A0	Dimension designed to accommodate the component width
B0	Dimension designed to accommodate the component length
K0	Dimension designed to accommodate the component thickness
W	Overall width of the carrier tape
P1	Pitch between successive cavity centers

QUADRANT ASSIGNMENTS FOR PIN 1 ORIENTATION IN TAPE



*All dimensions are nominal

Device	Package Type	Diameter	Reel Width W1 (mm)	A0 (mm)	B0 (mm)	K0 (mm)	P1 (mm)	W (mm)	Pin1 Quadrant
FPC06630-T	SMD	180	24.4	6.7	11.1	0.8	12	24	Q2 _.

2777 Route 20 East, Cazenovia, NY 13035| Ph.: (315)655-8710