

10.7 - 12.75GHz 3dB Branchline Coupler

FPC06701



DESCRIPTION

DLI brand surface mount branchline couplers utilize DLI's high dielectric ceramic materials to deliver small size and minimal performance variation over temperature. The components are well matched for signal dividing or combining.

FEATURES

- Small Size
- Solder Surface Mount Package
- Moisture Sensitivity Level: MSL1
- Frequency Stable over Temperature
- Operating & Storage Temp: -55°C to +125°C
- Characteristic Impedance: 50Ω

Packaging and Ordering Information: To request Tape and Reel packaging, please order part number FPC06701-T, see additional data on page 5.



SPECIFICATIONS*

| Parameter | Frequency (GHz) | Min | Max | | |
|--|---|-----|-----|--|--|
| Passband Insertion Loss* (dB) | | | 0.5 | | |
| Passband Return Loss (dB) | 10.7 - 12.75 | 12 | | | |
| Coupling (dB) | | 3 | | | |
| Directivity (dB) | | 12 | | | |
| CW Input Power** (W) | | | 15 | | |
| $\theta_{JC} \left(\frac{^{\circ}C}{W} \right)$ | 5 | | | | |
| Size (L x W x H) | 0.255 x 0.155 x 0.015 in 6.48 x 3.94 x 0.381mm | | | | |

*Electrical specifications based on typical mounted performance at room temperature. Insertion loss shall vary ±0.5dB over temperature.

** Power rating assumes the component will be mounted to a PCB with good thermally conducting ground vias as outlined in the recommended PCB layout that are connected to an adequate heat sink. Max power is based on 125°C base temperature.

Information in this document is for informational and guideline purposes only. All information regarding the Product described in this datasheet is subject to change from time to time at Knowles Precision Devices' sole discretion. It is the customer's sole responsibility to evaluate the suitability of the Product in the customer's particular application. Knowles Precision Devices assumes no responsibility or liability for the use of the information contained within.

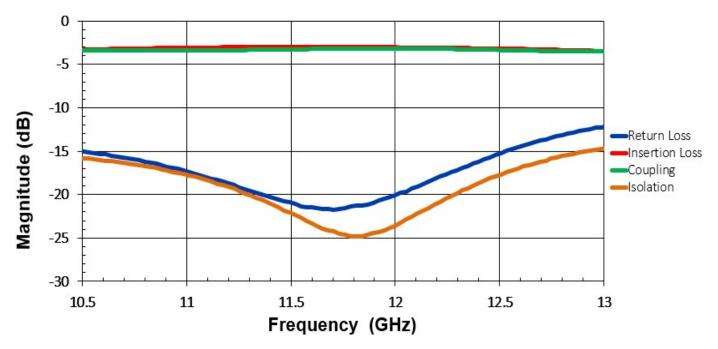
2777 Route 20 East, Cazenovia, NY 13035| Ph.: (315)655-8710

To Order Contact KCCSales@knowles.com | For Technical Inquiries Contact DLIengineering@knowles.com

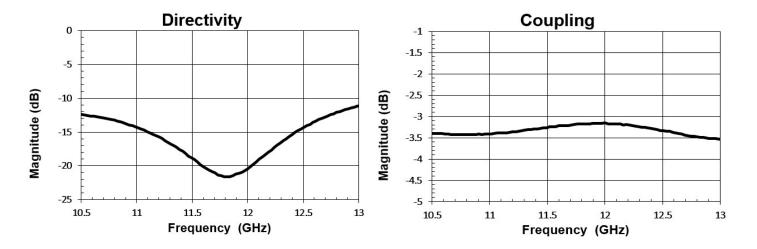




Typical Measured Performance*



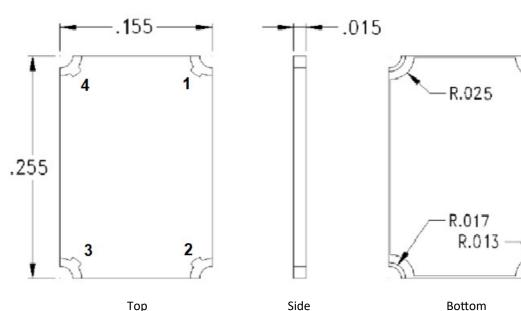
*Typical de-embedded measured performance mounted on a connectorized test fixture. DEB is 0.010in RO4350B with 50.00hm CPW ground traces going into the ports at room temperature.



2777 Route 20 East, Cazenovia, NY 13035| Ph.: (315)655-8710 To Order Contact KCCSales@knowles.com | For Technical Inquiries Contact DLlengineering@knowles.com



Physical Dimensions



Notes :

1. Termination Finish:

ENIG: 3 - 6 µinch Au over 50 µinch Ni

2. Maximum Assembly Process Temperature: 250°C

| FPC06701 Coupler Port Configuration | | | | | | | |
|-------------------------------------|---------------------|---------------------|---------------------|---------------------|--|--|--|
| | Port 1 | Port 2 | Port 3 | Port 4 | | | |
| Configuration 1 | Input | Output/Coupled | Output/Coupled | Isolated | | | |
| | | (-90 degree phase) | (180 degree phase) | | | | |
| Configuration 2 | Output/Coupled | Input | Isolated | Output/Coupled | | | |
| | (-90 degree phase) | | | (180 degree phase) | | | |
| Configuration 3 | Isolated | Output/Coupled | Output/Coupled | Input | | | |
| | | (180 degree phase) | (-90 degree phase) | | | | |
| Configuration 4 | Output/Coupled | Isolated | Input | Output/Coupled | | | |
| | (180 degree phase) | | | (-90 degree phase) | | | |
| | | | | | | | |

2777 Route 20 East, Cazenovia, NY 13035| Ph.: (315)655-8710

To Order Contact KCCSales@knowles.com | For Technical Inquiries Contact DLIengineering@knowles.com

Tolerances:

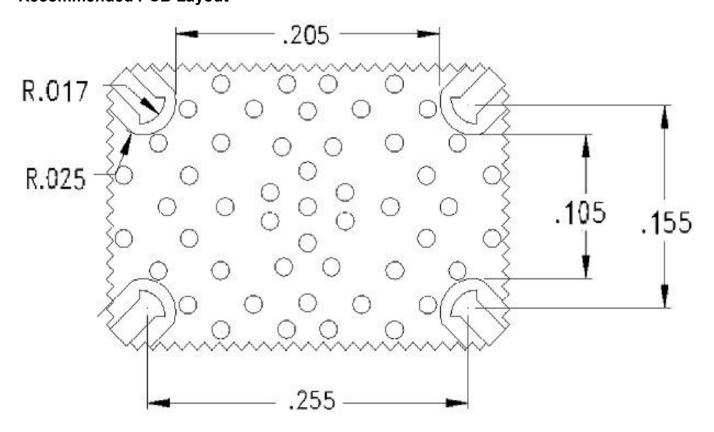
For values with 3 decimal places ±0.001

For values with 4 decimal places ±0.0005





Recommended PCB Layout



Note:

- 50Ω trace dimensions are application specific.
- Ensure adequate grounding beneath the part.
- Trace feed locations can be horizontal, vertical or angled.

For further details and best practices, reference the **Microwave Products Guide**, available at: https://www.knowlescapacitors.com/Support/Catalogs

2777 Route 20 East, Cazenovia, NY 13035| Ph.: (315)655-8710

To Order Contact KCCSales@knowles.com | For Technical Inquiries Contact DLIengineering@knowles.com

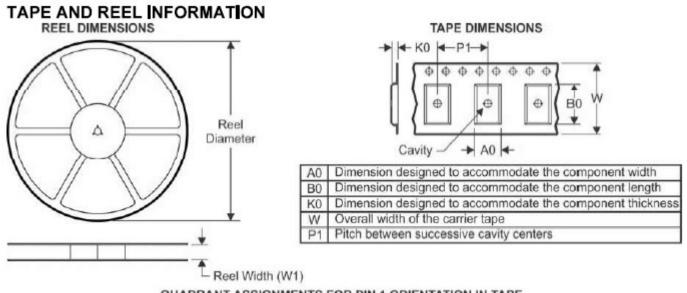


10.7 - 12.75GHz 3dB Branchline Coupler

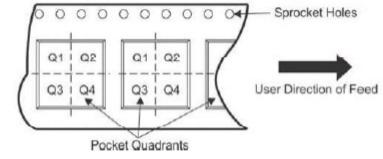
FPC06701



www.knowlescapacitors.com



QUADRANT ASSIGNMENTS FOR PIN 1 ORIENTATION IN TAPE



*All dimensions are nominal

| Device | Package Type | Diameter | Reel Width W1 (mm) | A0 (mm) | B0 (mm) | K0 (mm) | P1 (mm) | W (mm) | Pin1 Quadrant |
|------------|-----------------|----------|--------------------------|------------|------------|------------|------------|-----------|------------------|
| FPC06701-T | SMD | 180 | 16.4 | 4.9 | 7.6 | 0.7 | 8 | 16 | Q2 . |

2777 Route 20 East, Cazenovia, NY 13035| Ph.: (315)655-8710

To Order Contact KCCSales@knowles.com | For Technical Inquiries Contact DLlengineering@knowles.com