



6 to 18GHz 20dB Asymmetric Coupler FPC06913

www.knowlescapacitors.com

DESCRIPTION

DLI's high frequency wide band surface mount directional couplers utilize DLI's high dielectric ceramic materials which provide small size and minimal performance variation over temperature.

FEATURES

- Small Size
- Solder Surface Mount Package
- Moisture Sensitivity Level: MSL1
- Frequency Stable over Temperature
- Operating & Storage Temp: -55°C to +125°C
- Characteristic Impedance: 50Ω
- For reference, wirebond version is FPC07337

Packaging and Ordering Information:

To request Tape and Reel packaging, please order part number FPC06913-T, see additional data on page 5.







SPECIFICATIONS*

Parameter	Frequency (GHz)	Min	Тур.	Max	
Passband Insertion Loss* (dB)				1	
Passband Return Loss (dB)		15			
Coupling (dB)	6-18	20		21.5	
Directivity (dB)			10		
CW Input Power** (W)				10	
$\theta_{JC} \left(\frac{^{\circ}C}{W} \right)$	7.5				
Size (L x W x H)	0.180 x 0.110 x 0.015 in 4.57 x 2.79 x 0.38 mm				

^{*}Electrical specifications based on typical mounted performance at room temperature. Insertion loss shall vary ±0.5dB over temperature.

Information in this document is for informational and guideline purposes only. All information regarding the Product described in this datasheet is subject to change from time to time at Knowles Precision Devices' sole discretion. It is the customer's sole responsibility to evaluate the suitability of the Product in the customer's particular application. Knowles Precision Devices assumes no responsibility or liability for the use of the information contained within.

2777 Route 20 East, Cazenovia, NY 13035| Ph.: (315)655-8710

^{**} Power rating assumes the component will be mounted to a PCB with good thermally conducting ground via's as outlined in the recommended PCB layout that are connected to an adequate heat sink. Max power is based on 125°C base temperature.

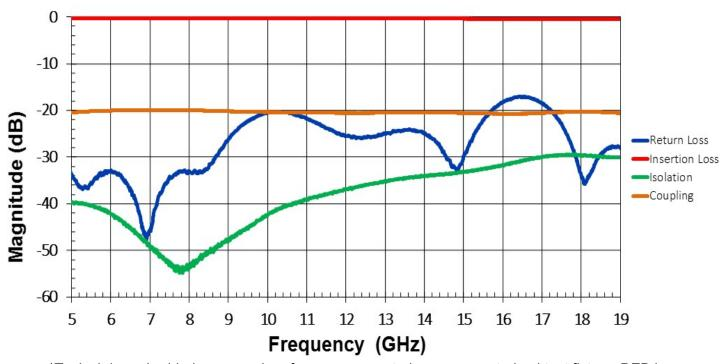




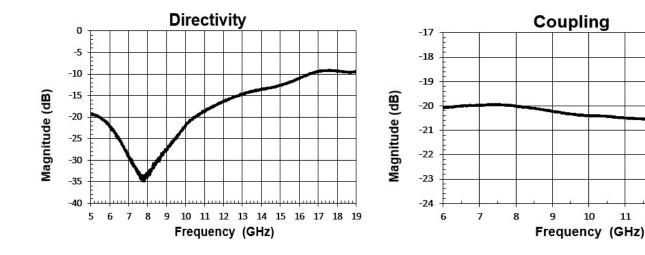


www.knowlescapacitors.com

Typical Measured Performance



*Typical de-embedded measured performance mounted on a connectorized test fixture. DEB is 0.010in RO4350B with 50.00hm CPW ground traces going into the ports at room temperature.



2777 Route 20 East, Cazenovia, NY 13035| Ph.: (315)655-8710

To Order Contact KCCSales@knowles.com | For Technical Inquiries Contact DLlengineering@knowles.com

12

13



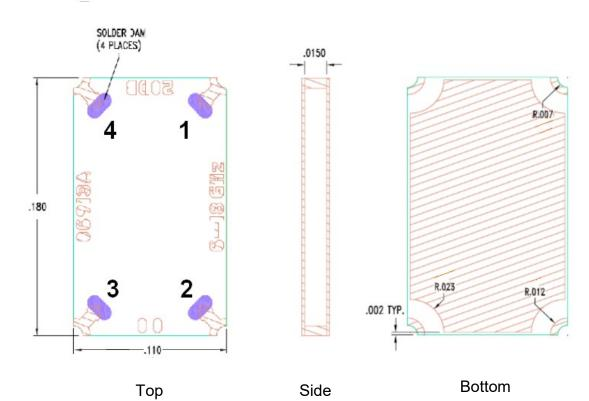


6 to 18GHz 20dB Asymmetric Coupler FPC06913

www.knowlescapacitors.com

Physical Dimensions

Units = inches



Notes:

1. Termination Finish:

ENIG: 3 - 6 µinch Au over 50 µinch Ni

Tolerances:

For values with 3 decimal places ±0.001

For values with 4 decimal places ±0.0005

2. Maximum Assembly Process Temperature: 250°C

FPC06913 Coupler Port Configuration							
	Port 1	Port 1 Port 2 Port 3		Port 4			
Configuration 1	Input	Output	Isolated	Coupled			
Configuration 2	Output	Input	Coupled	Isolated			
Configuration 3	Coupled	Isolated	Output	Input			
Configuration 4	Isolated	Coupled	Input	Output			

2777 Route 20 East, Cazenovia, NY 13035| Ph.: (315)655-8710

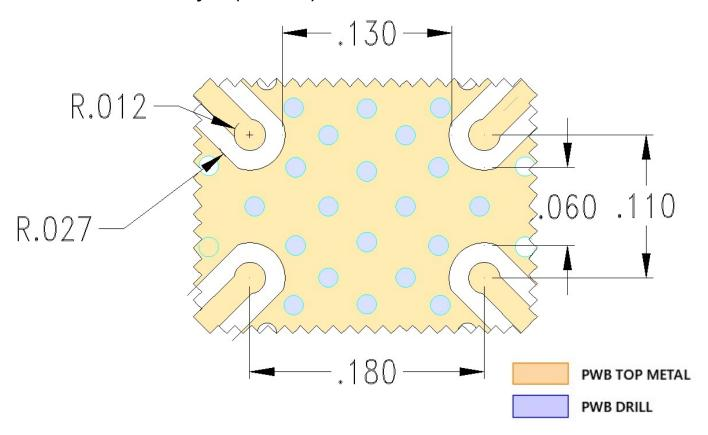




6 to 18GHz 20dB Asymmetric Coupler FPC06913

www.knowlescapacitors.com

Recommended PCB Layout (unit inch)



Note:

- 50Ω trace dimensions are application specific.
- 50Ω trace dimensions are designed for 10mil thick R04350B Rogers Board
- Ensure adequate grounding beneath the part.
- Trace feed locations can be horizontal, vertical, or angled.

For further details and best practices, reference the **Microwave Products Guide**, available at: https://www.knowlescapacitors.com/Support/Catalogs

2777 Route 20 East, Cazenovia, NY 13035| Ph.: (315)655-8710



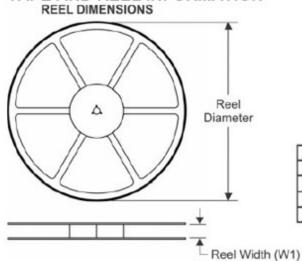


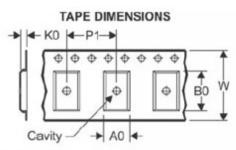
6 to 18GHz 20dB Asymmetric Coupler

FPC06913

www.knowlescapacitors.com

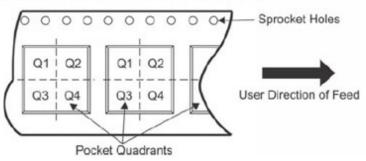
TAPE AND REEL INFORMATION





A0	Dimension designed to accommodate the component width
B0	Dimension designed to accommodate the component length
K0	Dimension designed to accommodate the component thickness
W	Overall width of the carrier tape
P1	Pitch between successive cavity centers

QUADRANT ASSIGNMENTS FOR PIN 1 ORIENTATION IN TAPE



*All dimensions are nominal

Device	Package Type	Diameter	Reel Width W1 (mm)		B0 (mm)	K0 (mm)	P1 (mm)	W (mm)	Pin1 Quadrant
FPC06913-T	SMD	180	12.4	3.1	4.9	0.7	8	12	Q2

2777 Route 20 East, Cazenovia, NY 13035| Ph.: (315)655-8710