



www.knowlescapacitors.com

### **DESCRIPTION**

DLI's wide band wire bond (WB) catalog directional coupler (WB version of surface mount coupler, FPC07181) utilizes DLI's high dielectric ceramic materials which provide small size and minimal performance variation over temperature.

### **FEATURES**

- Small Size
- Moisture Sensitivity Level: MSL1
- Frequency Stable over Temperature
- Operating & Storage Temp: -55°C to +125°C
- Characteristic Impedance: 50Ω

**Packaging and Ordering Information**: To request Tape and Reel packaging, please order part number FPC08056-T, see additional data on page 4.







#### SPECIFICATIONS\*

; ;	Parameter	Frequency (GHz)	Min	Max	
	Passband Excess Insertion Loss* (dB)			0.5	
	Passband Return Loss (dB)		10	15	
	Coupling (dB)	20 - 40	18	22	
	Directivity (dB)		7	10	
)	CW Input Power** (W)			10	
<b>!</b>	$\theta_{JC} \left( \frac{^{\circ}C}{W} \right)$		7.5		
	Size (L x W x H)	0.115 x 0.100 x 0.010 in 2.921 x 2.54 x 0.0254 mm			

\*Electrical specifications based on typical mounted performance at room temperature. Insertion loss shall vary ±0.5dB over temperature.

\*\* Power rating assumes the component will be mounted to a PCB with good thermally conducting ground vias as outlined in the recommended PCB layout that are connected to an adequate heat sink. Max power is based on 125°C base temperature.

Information in this document is for informational and guideline purposes only. All information regarding the Product described in this datasheet is subject to change from time to time at Knowles Precision Devices' sole discretion. It is the customer's sole responsibility to evaluate the suitability of the Product in the customer's particular application. Knowles Precision Devices assumes no responsibility or liability for the use of the information contained within.

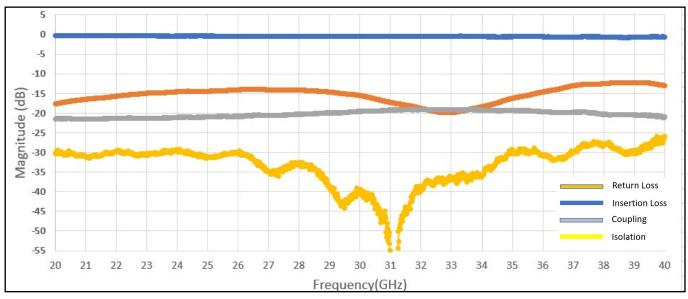
2777 Route 20 East, Cazenovia, NY 13035| Phone: (315)655-8710



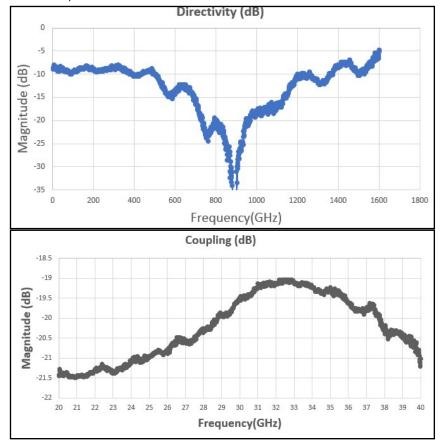


www.knowlescapacitors.com

# **Typical Measured Performance\***



\*Typical RF-GSG Probed measured performance



2777 Route 20 East, Cazenovia, NY 13035| Phone: (315)655-8710

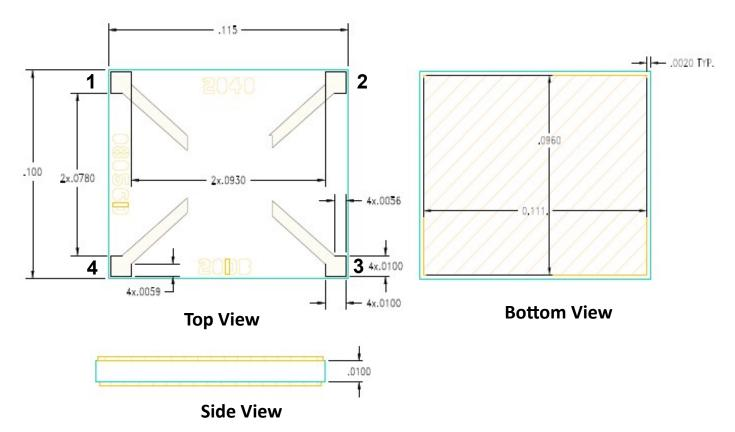




www.knowlescapacitors.com

## **Physical Dimensions**

Units = inch



FPC08056 Coupler Port Configuration						
	Port 1	Port 2	Port 3	Port 4		
Configuration 1	Input	Output	Isolated	Coupled		
Configuration 2	Output	Input	Coupled	Isolated		
Configuration 3	Coupled	Isolated	Output	Input		
Configuration 4	Isolated	Coupled	Input	Output		

### Notes:

Tolerances:

1. Termination Finish: Gold

For values with 3 decimal places ±0.001

2. Maximum Assembly Process Temperature: 250°C

For values with 4 decimal places ±0.0005

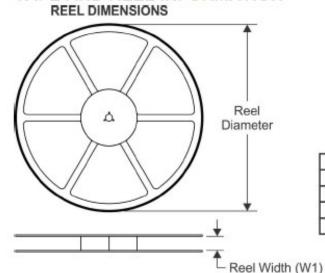
2777 Route 20 East, Cazenovia, NY 13035| Phone: (315)655-8710

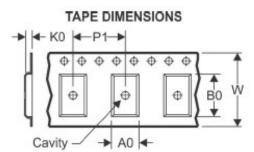




www.knowlescapacitors.com

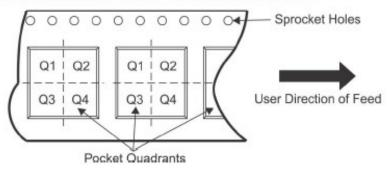
## TAPE AND REEL INFORMATION





A0	Dimension designed to accommodate the component width
B0	Dimension designed to accommodate the component length
K0	Dimension designed to accommodate the component thickness
W	Overall width of the carrier tape
D1	Pitch between successive cavity centers

### QUADRANT ASSIGNMENTS FOR PIN 1 ORIENTATION IN TAPE



### \*All dimensions are nominal

Device	Package Type	Diameter	Reel Width W1 (mm)		B0 (mm)	K0 (mm)	P1 (mm)	W (mm)	Pin1 Quadrant
FPC08056-1	SMD	180	8.4	1.3	1.76	0.5	4	8	Q1&2

2777 Route 20 East, Cazenovia, NY 13035| Phone: (315)655-8710